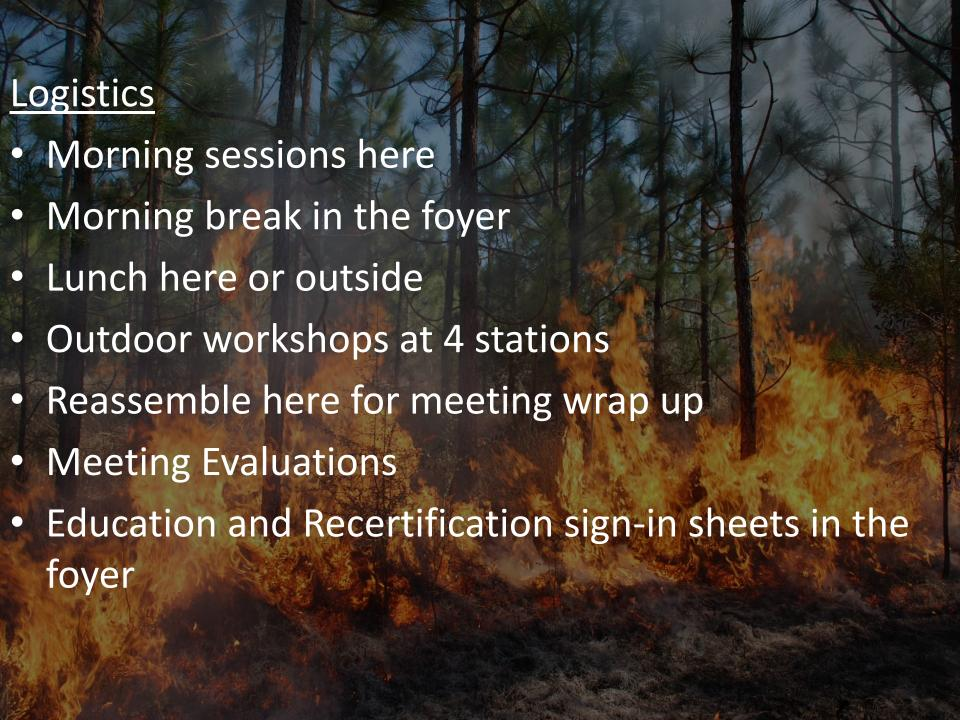


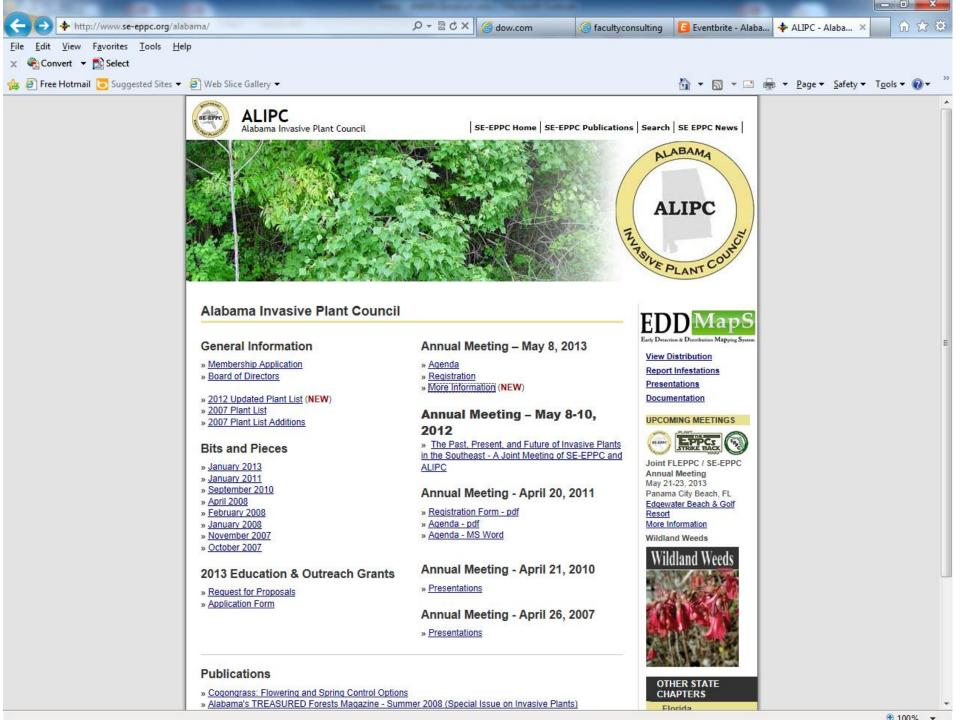


Please turn off your cell phones



Hammers are available in the back







... for invasive plant updates, access to new publications and announcements!!

Don't forget to take the survey!

PROGRAM EVALUATION



ALIPC 11th Annual Conference

May 8, 2013



ALIPC and the Alabama Cooperative Extension System (ACES) are always looking for ways to better serve you.

Please take a moment to complete this short survey.

Where did you hear about this program? (Check all that apply)

☐ ALIPC e-mail	☐ ACES office	☐ ACES social media	☐ ACES website/calendar	
Reg. forester e-mail	☐ Magazine	☐ Friend	Other	

Please indicate whether you agree or disagree that the presentations provided information that was new and useful. Circle the appropriate number. 1-strongly disagree, 2=disagree, 3=unsure, 4=agree, 5=strongly agree

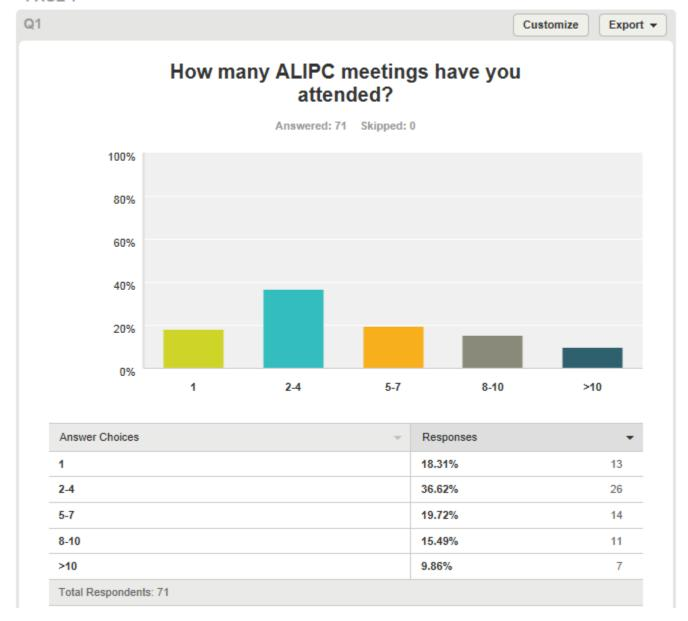
	Strongly	disagree		Strong	ly agree
Keynote address - Eucalyptus	1	2	3	4	5
Indoor presentations	1	2	3	4	5
Outdoor field workshops	1	2	3	4	5

Please indicate whether you agree or disagree with the following statements. Circle the appropriate number. 1-strongly disagree, 2=disagree, 3=unsure, 4=agree, 5=strongly agree

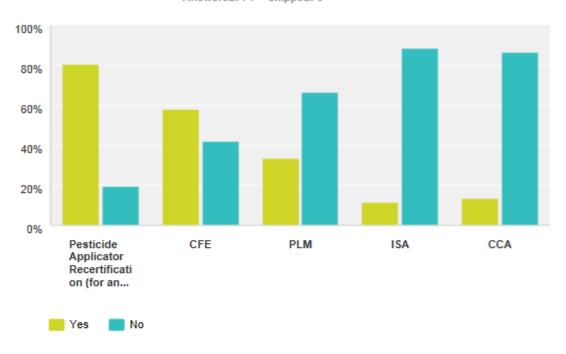
	Strong	ly disagr	ee	Stro	ngly agree
The talks were clear and easy to understand.	1	2	3	4	5
Overall, the conference was well organized.	1	2	3	4	5
The conference was worth the registration fee.		2	3	4	5
	1	2	2	1	_

ALIPC Survey Monkey Results

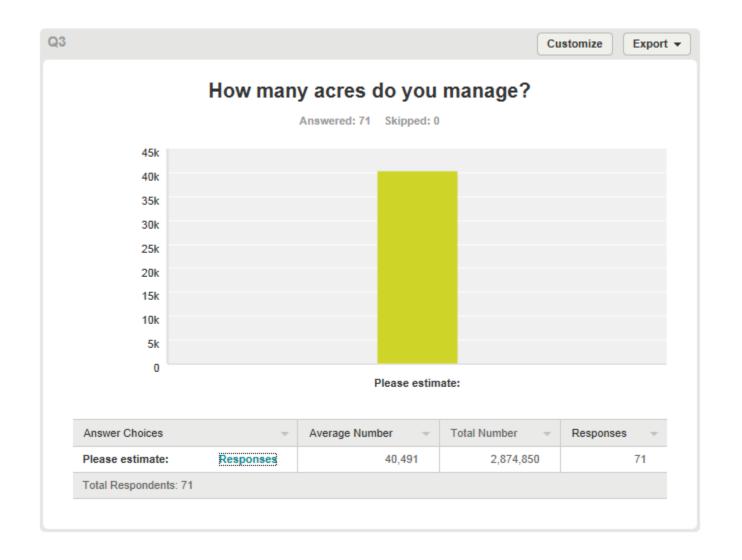
Survey Distributed December 2013



Recertification points or continuing education credits in the following areas drive my attendance at ALIPC events (Check all that apply):



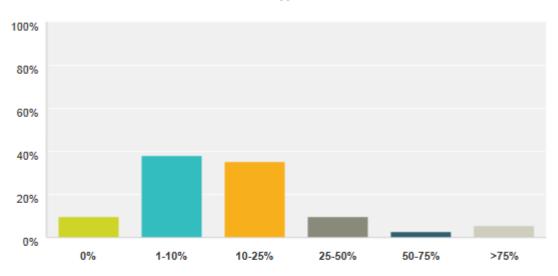
~	Yes	No	Total Respondents
Pesticide Applicator Recertification (for any category)	80.33% 49	19.67% 12	61
CFE	58.00% 29	42% 21	50
PLM	33.33% 14	66.67% 28	42



Q4 Customize

How much of the area that you manage is infested with invasive plants?

Export ▼

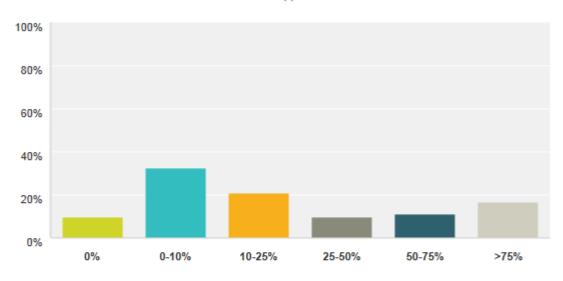


Answer Choices	Responses	~
0%	9.86%	7
1-10%	38.03%	27
10-25%	35.21%	25
25-50%	9.86%	7
50-75%	2.82%	2
>75%	5.63%	4
Total Respondents: 71		

Q5 Customize Export ▼

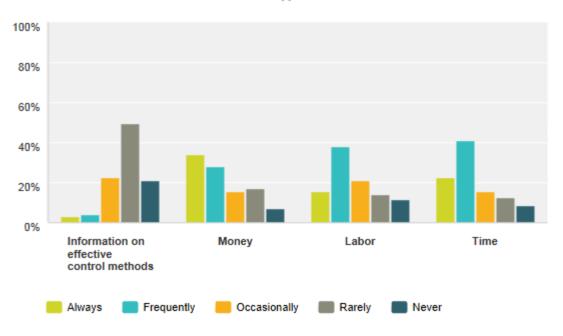
Out of all the infested acres you manage, on what percentage do you control invasive plants?

Answered: 71 Skipped: 0



Answer Choices	Responses	~
0%	9.86%	7
0-10%	32.39%	23
10-25%	21.13%	15
25-50%	9.86%	7
50-75%	11.27%	8
>75%	16.90%	12
Total Respondents: 71		

What limits your efforts to control invasive plants?

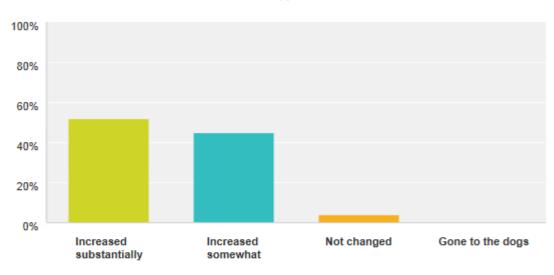


~	Always -	Frequently -	Occasionally -	Rarely -	Never •	Total Respondents
Information on effective control methods	2.82% 2	4.23% 3	22.54% 16	49.30 % 35	21.13% 15	71
Money	33.80% 24	28.17% 20	15.49% 11	16.90% 12	7.04% 5	71
Labor	15.49% 11	38.03% 27	21.13 % 15	14.08% 10	11.27% 8	71
Time	22.54% 16	40.85% 29	15.49% 11	12.68% 9	8.45% 6	71

Q7 Customize Export ▼

Since attending any ALIPC meeting, my knowledge of invasive plant biology and management has:

Answered: 71 Skipped: 0



Answer Choices	Responses	~
Increased substantially	52.11%	37
Increased somewhat	45.07%	32
Not changed	4.23%	3
Gone to the dogs	0%	0

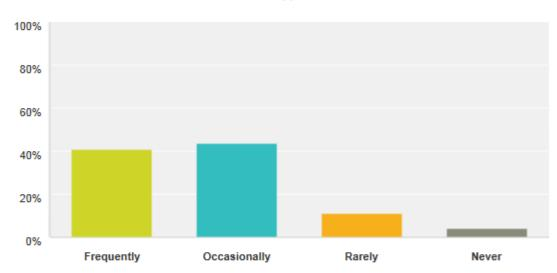
Total Respondents: 71

Q8 Customize

Since attending any ALIPC event over the last 11 years, I have adopted new invasive plant control strategies based on what I learned at the meeting or meetings.

Export ▼

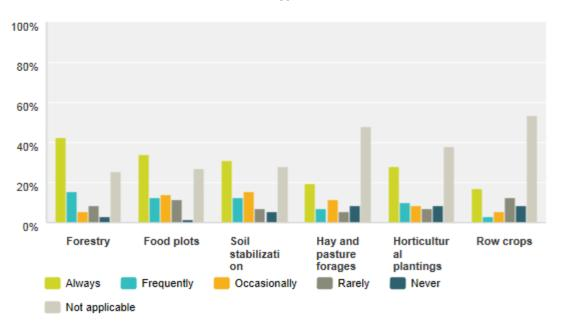
Answered: 71 Skipped: 0



Answer Choices	Responses	▼
Frequently	40.85%	29
Occasionally	43.66%	31
Rarely	11.27%	8
Never	4.23%	3
T-t-1 D dt-: 74	'	

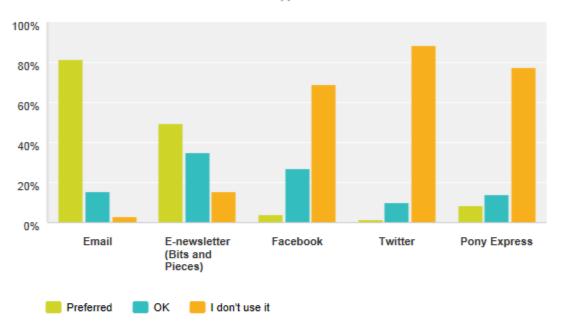
Total Respondents: 71

Since attending any ALIPC meeting, I first check to see if any species I want to plant in the following categories is invasive:



~	Always -	Frequently -	Occasionally ~	Rarely -	Never -	Not applicable	Total Respondents
Forestry	42.25% 30	15.49% 11	5.63% 4	8.45 % 6	2.82% 2	25.35% 18	71
Food plots	33.80% 24	12.68% 9	14.08% 10	11.27% 8	1.41% 1	26.76% 19	71
Soil stabilization	30.99% 22	12.68% 9	15.49% 11	7.04% 5	5.63% 4	28.17% 20	71
Hay and pasture forages	19.72% 14	7.04% 5	11.27% 8	5.63% 4	8.45% 6	47.89% 34	71

How do you like to receive information from ALIPC?



7	Preferred •	ok -	I don't use it	Total Respondents
Email	81.69% 58	15.49% 11	2.82 % 2	71
E-newsletter (Bits and Pieces)	49.30% 35	35.21% 25	15.49% 11	71
Facebook	4.23% 3	26.76% 19	69.01% 49	71
Twitter	1.41 % 1	9.86% 7	88.73% 63	71
Pony Express	8.45% 6	14.08% 10	77.46% 55	71

Officers	Name	Term ends	Organization Represented
President	Stephen Enloe	2014	AU Agronomy and ACES
President Elect	Jacob Hodnett	2014	?
Past President	Jimmie Cobb	2012	Dow AgroSciences
Secretary	Jacob Hodnett	2014	AL DOT
Treasurer	Andrew Price	2013	USDA-ARS
	Nancy		
Executive Director	Loewenstein	2014	AU SFWS and ACES
Board Members			
	Dana Stone	2014	Alabama Forestry Commission
	Nick Bieser	2013	Ruffner Mountain Nature preserve
		2014	Alabama Dept of Ag & Industries
	Fred Nation	2013	Environmental Consultant and Botanist
	Gena Todia	2013	Wetland Resources Env. Consulting
	Graves Lovell	2013	DCNR
	Soos Weber	2013	Huntsville City Ecologist
	Bobby Green	2014	Green Industry
Liaisons	Ryan Shurette		USDA Forest Service
	Eddie Jolley		NRCS